

CIP402-22

Obstruction Light System Controller

The CIP402 is Orga's obstruction light system controller specifically designed for the wind industry. This controller provides full system operation management, advanced control facilities, status information and system diagnostics. Available in different housing sizes, with smart backplane and prefixed connections, making the CIP402 a reliable and cost-efficient obstruction light controller.



KEY FEATURES

- Controller for systems with Orga Aeronautical Obstruction Lights, Helihoist Lights, Search and Rescue Lights, ID Lights and Visibility Sensors
- System status monitoring and fail interface
- Manual control override of connected lights
- No (internal) wires
- Integrated Over Voltage Protection
- Communication via Modbus over TCP/IP
- Ethernet communication, with Cyber Security elements implemented
- Base module with Input & Output (I/O) for dedicated functions
- Cost-efficient housing design, meeting C3 corrosion robustness
- Simple cable connection for easy installation
- Supplied with EMC cable glands and blind

All values mentioned in this document are typical values.

Datasheet last modified on October 30, 2019.

Document can be subject to modifications, without prior notice.

- No maintenance during service life
- Two-year warranty

STANDARDS/CERTIFICATION

- ICAO Annex 14, volume l; International standards and recommended practices: Aerodrome design and operations, 8th Edition, 2018, chapter 6 (for systems incl. CIP402 controllers and obstruction lights)
- United States Federal Aviation Administration AC 70/7460-1L; Obstruction Marking and Lighting, 2018 (for systems incl. CIP402 controllers and obstruction
- Various national approvals (for systems incl. CIP402 controllers and obstruction lights)

PHYSICAL CHARACTERISTICS

- Dimensions See drawing
- Weight: 4 Kg
- Design degree of protection: IP65
- Operating temperature range: -40° C to +55° C
- Shipping information: 351x215x123 Cm; 4 kg

PERFORMANCE CHARACTERISTICS

- Controls up to ninety Orga aeronautical obstruction lights
- Ethernet interface for remote system monitoring and control
- Ethernet connection CAT6 with RJ45
- connection compatible with standard IEEE
- Overall system fail contact
- I/O interface for control using 24Vdc input
- signals optional main-standby light

ELECTRICAL CHARACTERISTICS

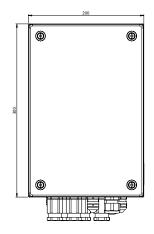
- Operating voltage: See table
- Power consumption: 3 W
- Limited Overvoltage protection

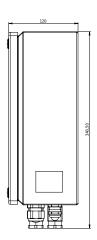


CIP402-22

Obstruction Light System Controller

CIP type name	Operating voltage	Med. / High Int. Lights	Tower light controller support	Visibility meter with Ortalk connection	Reduced intensity control	Aircraft detection Lighting System (ADLS)	Additional overvoltage protection	Active Voltage outputs for hard wired I/O
CIP402-22	120-240 Vac 50-60 Hz	V	V	V	V	V		
CIP402-22-R	120- 240 Vac 50-60 Hz	V	V	V	V	V	V	
CIP402-22-VVN	120- 240 Vac 50-60 Hz	V	V	V	V	V		V



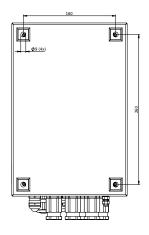


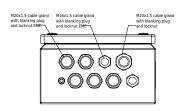
The Netherlands



CIP402-22

Obstruction Light System Controller





F +31 (0)10 437 8445