FH800EX-3-SS

Explosion proof foghorn

Stainless steel explosion proof foghorn, designed to provide 2 nautical miles omni-directional coverage. For manmade offshore structures and in line with IALA regulatory requirements. Can be supplied as a combined main/secondary (2/½Nm) foghorn together with duplicated controls in the Navaid Central Control Panel (NCCP).

KEY FEATURES

- Reliable marine foghorn, low cost of ownership
- Suitable for Zone 1 and Zone 2 areas with gas explosion hazard; ATEX & IECEx certified
- Operating voltage and code control provided from Navaid Central Control Panel (NCCP)
- Monitoring system integrated in Navaid Central Control Panel (NCCP)
- Stainless steel seawater resistant body
- Can be supplied as a main/secondary(2/½Nm) foghorn together with duplicated controls in the Navaid Central Control Panel (NCCP)

PERFORMANCE CHARACTERISTICS

- Morse code "U" every 30 seconds from Navaid Central Control Panel (NCCP)
- Alternative codes available; USCG 2 sec blast every 20 seconds (2 sec sound, 18 sec silence)
- Usual range main foghorn: 2.0NM (134dB(A) at 1 meter)
- Horizontal sound output: 360°

STANDARDS/CERTIFICATION

- Complies with IALA regulation; O-139 The marking of man-made offshore structures – Dec. 2013; chapter 2, paragraph 2.1.2.2 – Fogsignal
- Complies with UK Department of Energy and Climate Change; Standard marking schedule for offshore installations – April 2011; chapter 4 – secondary fog signal
- Complies with Mining regulations of the Netherlands – Dec. 2002, Article 5.2 – Fogsignal
- Complies with US Coast Guard; 33 C.F.R. Part 67 – Aids to navigation on artificial islands and fixed structures
- Cenelec EN 60079-0, EN 60079-1 and EN 60079-7
- KEMA 02ATEX2269 (foghorn); ATEX Ex II 2G Ex eb IIC T6 Gb
- KEMA 02ATEX2103 X (junction box); ATEX Ex II 2G Ex db IIB T6 Gb
- IEC 60079-0, IEC 60079-1 and IEC 60079-7
- IECEx DEK 11.0105 (foghorn); Ex eb IIC T6 Gb;
- IECEx KEM 09.0089X (junction box); Ex db IIB T6 Gb
- ABNT NBR IEC 60079-0 and ABNT NBR IEC 60079-7 (optional)
- Inmetro NCC 13.1778 (foghorn) (optional)
- Inmetro NCC 16.0160 X (junction
- box) (optional)

ELECTRICAL CHARACTERISTICS

- Operating voltage: 190Vac; 860Hz from Navaid Central Control Panel (NCCP)
- Power consumption: 100W peak (Classic NCCP); 80W peak max (Digital modular NCCP)
- Connection details: max. 4mm²; one M25x1.5 cable gland entry
- Earth connection: internal 4mm² and external M6

PHYSICAL CHARACTERISTICS

- Dimensions (L x W x H): 676 x 464 x 1894mm
- Weight: 400kg
- Design degree of protection: IP66
- Operating temperature range: -55°C to +55°C

SYSTEM DESIGN, CONTROL AND MONITORING

• Control and monitoring via separate control panel (see separate product information sheet)




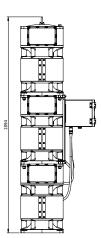
info@orga.nl P.O. Box 3046 T +31 (0)10 208 55 55 3101 EA SCHIEDAM F +31 (0)10 437 8445 The Netherlands Orga BV

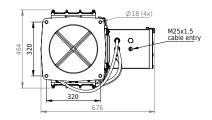


FH800EX-3-SS

Explosion proof foghorn







Page 2 of 2

All values mentioned in this document are typical values. Document can be subject to modifications, without prior notice. Datasheet last modified on March 26, 2021.



info@orga.nl T +31 (0)10 208 55 55 3101 EA SCHIEDAM F +31 (0)10 437 8445

P.O. Box 3046 The Netherlands

Orga BV Strickledeweg 13 3125AT Schiedam The Netherlands